
This article was downloaded by: On: 23 January 2011 Access details: Access Details: Free Access Publisher Taylor & Francis Informa Ltd Registered in England and Wales Registered Number: 1072954 Registered office: Mortimer House, 37-41 Mortimer Street, London W1T 3JH, UK



Journal of Coordination Chemistry

Publication details, including instructions for authors and subscription information: http://www.informaworld.com/smpp/title~content=t713455674

REACTIONS OF METAL TERPYRIDINE COMPLEXES. I. THE DISPROPORTIONATION OF MONOTERPYRIDINECOBALT(II). ACID AND METAL ION EFFECTS

Daniel H. Huchital; Loretta F. Kiel^a ^a Department of Chemistry, Seton Hall University, South Orange, New Jersey

To cite this Article Huchital, Daniel H. and Kiel, Loretta F.(1981) 'REACTIONS OF METAL TERPYRIDINE COMPLEXES. I. THE DISPROPORTIONATION OF MONOTERPYRIDINECOBALT(II). ACID AND METAL ION EFFECTS', Journal of Coordination Chemistry, 11: 1, 45 – 48

To link to this Article: DOI: 10.1080/00958978108080665 URL: http://dx.doi.org/10.1080/00958978108080665

PLEASE SCROLL DOWN FOR ARTICLE

Full terms and conditions of use: http://www.informaworld.com/terms-and-conditions-of-access.pdf

This article may be used for research, teaching and private study purposes. Any substantial or systematic reproduction, re-distribution, re-selling, loan or sub-licensing, systematic supply or distribution in any form to anyone is expressly forbidden.

The publisher does not give any warranty express or implied or make any representation that the contents will be complete or accurate or up to date. The accuracy of any instructions, formulae and drug doses should be independently verified with primary sources. The publisher shall not be liable for any loss, actions, claims, proceedings, demand or costs or damages whatsoever or howsoever caused arising directly or indirectly in connection with or arising out of the use of this material.

REACTIONS OF METAL TERPYRIDINE COMPLEXES. I. THE DISPROPORTIONATION OF MONOTERPYRIDINECOBALT(II). ACID AND METAL ION EFFECTS

DANIEL H. HUCHITAL and LORETTA F. KIEL†

(Received August 8, 1980; in final form October 3, 1980)

The kinetics of the disproportionation of monoterpyridinecobalt(II), viz.,

 $2 \operatorname{Co}(\operatorname{trpy})(\operatorname{H}_2 \operatorname{O})_3^{2+} \rightleftharpoons \operatorname{Co}(\operatorname{trpy})_2^{2+} + \operatorname{Co}(\operatorname{H}_2 \operatorname{O})_6^{2+},$

are reported. The reaction was studied as a function of added acid and metal ions at 25.0° C and I = 0.10 M (KNO₃). Added HNO₃ catalyzes the disproportionation. In the range studied (0.0010 - 0.0156 M HNO₃), the observed rate constant at first increases linearly with [H⁺] but later levels off. A mechanism consistent with the data is presented involving metal-nitrogen bond rupture and a protonation equilibrium of the unbound pyridine nitrogen. Added metal ions (Cd²⁺, Mn²⁺, Zn²⁺, and Fe²⁺) retard the disproportionation with regard to both rate and extent of reaction. A mechanism involving formation of a metal chelate with a pendant terpyridine moiety (bound to cobalt(II) in a monodentate fashion) is presented to account for these results.

INTRODUCTION

Monoterpyridinecobalt(II) can serve as a template for the formation of mixed-ligand complexes according to the reaction

 $Co(tryp)(H_2O)_3^{2+} + AA \longrightarrow Co(tryp)(AA)$ -

 $(H_2O)^{2+} + 2H_2O$ (1)

where AA is a bidentate ligand such as 2,2'-bipyridine' or 8-hydroxyquinoline, or possibly a terdentate ligand such as diethylenetriamine or terpyridine itself.² The rates and equilibria of these substitution processes have been measured as a prelude to oxygenation studies on the mixed-ligand species. Ignored in these studies is the possible disproportionation of monoterpyridinecobalt(II), i.e.,

2 Co(trpy)(H₂O)₃²⁺
$$\longrightarrow$$
 Co(trpy)₂²⁺
+ Co(H₂O)₆²⁺ (2)

and the effect it might have on the substitution and oxygenation equilibrium constants.

As part of our research effort on the oxygenation and redox properties of these mixed-ligand systems, we chose to study the disproportionation reaction alone in aqueous media as well as in the presence of hydrogen ion and several metal ions. Those employed in this study were Cd^{2+} , Mn^{2+} , Zn^{2+} and Fe^{2+} .

EXPERIMENTAL SECTION

Materials.

Monoterpyridinecobalt(II) was prepared as the chloride salt Co(trpy)Cl₂ by sublimation of one mole of terpyridine per mole of bisterpyridinecobalt(II) chloride at 180° for 2 hours.³ The terpyridine used in this study was purchased from G. F. Smith, Columbus, Ohio. Stock solutions of HNO₃ and metal ion salts were prepared from materials which were of reagent grade quality. Concentrations were determined by standard acidbase or other volumetric techniques such as those found in Vogel.⁴

Kinetics.

The disproportionation was followed by measuring the appearance of the 440 nm peak of the $Co(trpy)_2^{2^+}$ product for all reaction studies except Fe^{2^+} . For this system the reaction was followed at

[†]Contribution from the Department of Chemistry, Seton Hall University, South Orange, New Jersey 07079

550 nm, the maximum absorbance wavelength for $Fe(trpy)_2^{2^+}$. The procedure used involved dissolution of a small sample of Co(trpy)Cl₂ in a 0.10 M KNO₃ solution at pH = 3.0 followed by addition of H⁺ or metal ion to the desired concentration level. For all reactions in the presence of metal ions (except Fe²⁺) the pH was kept at 3.0 (and checked before and after each run). A Cary 15 spectrophotometer was used to measure all absorbance changes. The temperature of the cell compartment was maintained at 25.0°C with a Haake Model FK-2 temperature bath.

RESULTS AND DISCUSSION

Uncatalyzed and Hydrogen Ion Catalyzed Reaction

The rate data for the uncatalyzed (pH 3) disproportionation and the acid catalyzed (0.0010-0.0156 M) disproportionation are shown in Table I. A plot of k_{obs} vs. hydrogen ion concentration is shown in Figure 1. As seen from the figure, the plot is linear until about $[H^*] = 0.008$ M and then begins to level off. The variation of k_{obs} with hydrogen ion was treated according to the mechanism presented by Farina, Hogg and Wilkins⁵ for the Fe(trpy)²/₂ and Co(trpy)²⁺/₂ ions, as shown in Scheme I. Steady-state conditions are assumed for all intermediate species and the subsequent reaction of free terpyridine or the protonated terpyridine with Co(trpy)(H₂ O)³⁺/₃ is taken as a very fast reaction.⁶ According to Scheme I, the observed first-order

rate constant should show a complex dependence

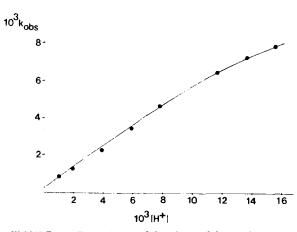


FIGURE 1 Dependence of the observed first-order rate constant on the concentration of added hydrogen ion.

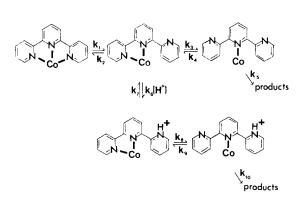
10^3 [H ⁺], M 10^3 k _{obs} , s ⁻¹ 10^4 [Cd ³⁺], M 10^4 k _{obs} , s ⁻¹ 10^4 k _{obs} , s ⁻¹ 10^4 [Zn ²⁺], M 10^6 [PH 3) $0.826c$ 0 8.26 0 0.99 1.00 (pH 3) $0.826c$ 0 8.26 0 0.99 1.95 1.05 8.05 1.94 7.45 0.99 3.90 2.27 2.21 7.98 3.87 7.40 1.97 5.86 3.45 4.41 7.76 7.75 7.36 3.97 7.81 4.64 8.82 7.11 1.76 7.13 7.30 7.89 11.7 6.42 17.6 7.11 13.8 7.30 7.89 15.6 7.83 7.81 7.81 10.9 7.81 15.6 7.83 7.81 7.81 1.96 7.81 15.6 7.83 7.81 7.81 1.96 7.81 15.6 7.83 7.81 7.81 1.96 7.81 15.6 7.81 7.81 7.81 7.81 1.96 15.6 7.81 7.81 7.81 7.81 7.81	HNO3	0,	$M = Cd^{2+}$	d ²⁺	$M = Mn^{2*}$	4n ²⁺	$M = Zn^{2+}$:n ²⁺
0 (pH 3) 0.826c 0 8.26 0 8.26 0 8.26 0 8.26 0 8.26 0 8.26 0 8.26 0 8.26 0 8.26 0 8.26 0 8.26 0 8.26 0 8.26 1.94 7.45 7.45 7.45 7.45 7.45 7.40 7.40 7.40 7.40 7.40 7.40 7.40 7.36 7.36 7.36 7.36 7.30 7.36 7.30 7.30 7.31 7.30 7.31 7.30 7.31 7.30	10 ³ [H ⁺], M	$10^{3} k_{obs}, s^{-1}$	10 ⁴ [Cd ²⁺], M	$10^4 k_{obs}, s^{-1}$	10 ⁴ [Mn ²⁺], M	$10^{4} k_{obs}, s^{-1}$	10 ⁴ [Zn ²⁺], M	$10^4 k_{obs}, s^{-1}$
1.25d 1.05 8.05 1.94 7.45 2.27 2.21 7.98 3.87 7.45 3.45 2.21 7.98 3.87 7.40 3.45 4.41 7.76 7.75 7.40 4.64 8.82 7.50 13.8 7.30 6.42 17.6 7.11 13.8 7.30 7.24 7.11 7.83 7.30	1.00 (pH 3)	0.826c	0	8.26	0	8.26	0	8.26
2.27 2.21 7.98 3.87 7.40 3.45 4.41 7.76 7.75 7.36 4.64 8.82 7.50 13.8 7.30 6.42 17.6 7.11 13.8 7.30 7.24 17.6 7.11 13.8 7.30 7.24 17.6 7.11 13.8 7.30 7.83 7.83 7.31 7.30	1.95	1.25d	1.05	8.05	1.94	7.45	0.99	3.76
3.45 4.41 7.76 7.75 7.36 4.64 8.82 7.50 13.8 7.30 6.42 17.6 7.11 13.8 7.30 7.24 17.6 7.11 13.8 7.30 7.83 7.83 7.11 13.8 7.30	1.90	2.27	2.21	7.98	3.87	7.40	1.97	3.15
4.64 8.82 7.50 13.8 7.30 6.42 17.6 7.11 13.8 7.30 7.24 7.13 7.11 13.8 7.30 7.83 7.83 7.91 7.50 13.8 7.30	5.86	3.45	4.41	7.76	7.75	7.36	3.97	3.02
6.42 17.6 7.11 7.24 7.83	7.81	4.64	8.82	7.50	13.8	7.30	7.89	2.41
7.24 7.83	11.7	6.42	17.6	7.11			10.9	2.68
7.83	13.7	7.24) • •				13.8	2.45
	15.6	7.83					15.8	1.80
1.61							19.7	1.86

Average standard deviation of six runs is ±0.016 Average of two runs for this and all other acid/metal concentrations.

ບົອ

TABLE I

SCHEME I



on hydrogen ion concentration, viz.,

$$k_{obs} \cong \frac{k_a + k_1 k_b [\mathrm{H}^+]}{1 + k_b [\mathrm{H}^+]}$$
(3)

where

$$k_a = k_1 k_3 k_5 / k_2 k_4 + k_2 k_5 + k_3 k_5$$

and

$$k_{h} = k_{6}k_{8}k_{10}/k_{2}(k_{7}k_{9} + k_{7}k_{10} + k_{8}k_{10})$$

At low $[H^+]$, when $k_b[H^+] < 1$, $k_{obs} \approx k_a + k_1 k_b[H^+]$. A plot of $k_{obs} vs$. $[H^+]$ is linear in this region with an intercept $\sim 1.8 \times 10^{-4} \text{ s}^{-1} (k_a)$ and a slope $\sim 0.56 (k_1 k_b)$. This shows that the value of k_a is always smaller than $k_1 k_b[H^+]$. Thus, $k_{obs} = k_1 k_b[H^+]/(1 + k_b[H^+])$ and a plot of $k_{obs}^{-1} vs$. $[H^+]^{-1}$ over the latter $[H^+]$ range is possible. This plot yields a slope = $1.52 (1/k_1 k_b)$ and intercept = $30.2 (1/k_1)$. From these, values of $k_1 = 0.331 \text{ s}^{-1}$ and $k_b = 19.9 \text{ M}^{-1} \text{ s}^{-1}$ are obtained.

These values of k_1 and k_b can now be compared with similar values found for the bis-terpyridine system. The values of k_1 are 0.0331 s⁻¹ vs. 125 s⁻¹ while k_b values are 19.9 M⁻¹s⁻¹ vs. 0.2 M⁻¹s⁻¹ (for mono vs. bis systems). The wide differences between these values can be attributed to steric constraints in the bis system. Although the terpyridine chelate opens more readily in the bis system, it is more difficult to protonate due to the presence of the second bound ligand. We are currently studying the dissociation process in mixed-ligand systems to gain a better understanding of the factors involved.

Metal Ion Reactions

Several divalent transition metal ions were tested to study the effect of such species on the disproportionation reaction. The results reported here are those for which reaction (2) occurs to a reasonable extent. These were for Cd^{2+} , Mn^{2+} and Zn^{2+} . The results for these ions are also shown in Table I. All three ions retard the disproportionation reaction with regard to both rate and extent of reaction. This indicates that the formation of metal(II) terpyridine species is competing with the formation of $Co(trpy)_2^{2+}$.

Similar results were noted in the presence of iron(II), nickel(II) and copper(II). In these systems no $Co(trpy)_2^{2+}$ was observed. Instead, the overall reaction proceeded to yield the $M(trpy)_2^{2+}$ species (M = Fe, Ni or Cu). For the Cu²⁺ and Ni²⁺ systems, no measurable spectral changes were observed under the conditions employed ($[Co(trpy)(H_2 O)_3^{2+} =$ 2.0×10^{-4} M, $[M^{2+}] \approx 2.0 \times 10^{-5} - 2.0 \times 10^{-3}$ M). In the Fe²⁺ case, we were able to follow the appearance of $Fe(trpy)_2^{2+}$ at 550 nm ($\epsilon = 11,300 \text{ M}^{-1} \text{ cm}^{-1}$). These runs were performed at $[H^+] = 0.0174 -$ 0.0191 M (to prevent hydrolysis). A similar decrease (of k_{obs} with increasing Fe²⁺ concentration in the range 2.2 to 11.1 x 10⁻⁵ M Fe²⁺) is observed as in the other metal ions reported above. This is shown in Figure 2. At higher Fe²⁺ concentrations the observed rate constant increases again; for $Fe^{2+} = 1.75 \times 10^{-3} M$, $k_{obs} = (3.9 \pm 0.1) \times 10^{-3}$ sec^{-1} . This may be due to a different mechanism becoming operative at these higher concentrations.

The variation of k_{obs} with metal ion concentration for the four metal ions studied can be treated according to the mechanism outlined in Scheme II. Steady-state conditions are again assumed for all intermediate species. The initial product of the reaction in the presence of added metal ions is the monoterpyridinemetal(II) complex which

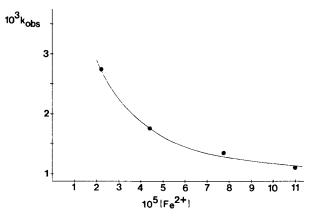
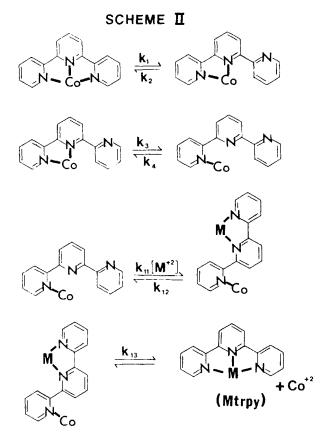


FIGURE 2 Dependence of the observed first-order rate constant on the concentration of added Fe^{2+} .



subsequently reacts with monoterpyridinecobalt(II) to produce the bisterpyridinecobalt(II) species.

Μ

Solution of the rate law for Scheme II yields the following relation between k_{obs} and the concentration of added metal ion:

$$k_{obs} = \frac{k_a + k_1 [M^{2+}]}{k_c + k_d [M^{2+}]}$$
(4)

where

$$k_{c} = \frac{k_{2}k_{4}}{k_{3}k_{11}} \left(\frac{k_{12}}{k_{13}} + 1\right)$$

and

$$k_d = \frac{k_2}{k_3} + 1$$

Using values of $1.8 \times 10^{-4} \text{ s}^{-1}$ and $3.31 \times 10^{-2} \text{ s}^{-1}$ for k_a and k_1 (as determined above) it is apparent that except for the Fe²⁺ runs, the expression for k_{obs} (Eq. 4) cannot be further simplified. In these cases both k_a and k_1 [M²⁺] contribute significantly to the rate expression. For the runs performed in the presence of Fe²⁺, k_1 [Fe²⁺] $\ll k_a$ and Eq. 4 can be rewritten as

$$k_{\rm obs} = \frac{k_a}{k_c + k_d [\rm Fe^{2+}]} \tag{5}$$

For these runs a plot of k_{obs}^{-1} vs. $[Fe^{2+}]$ is linear and yields values of 2.33 x 10⁻² for k_c and 3.80 x 10² for k_d . Attempts to determine the individual rate constants were not successful. Studies with other monoterpyridine metal complexes³ may be more successful and shed more light on the details of the mechanism. Studies with $[M(trpy)]^{2+}$, M = Fe, Mn and Ni, are contemplated.⁷

REFERENCES

- D. H. Huchital and A. E. Martell, J. Chem. Soc., Chem. Comm., 868 (1973), Inorg. Chem., 13, 2966 (1974).
- 2. R. H. Holyer, C. D. Hubbard, S. F. A. Kettle and R. G. Wilkins, Inorg. Chem., 5, 622 (1966).
- R. Hogg and R. G. Wilkins, J. Chem. Soc., 341 (1962).
 A. I. Vogel, A Textbook of Quantitative Inorganic
- A. A. I. Vogel, A Textbook of Quantumber Holgand Analysis, 3rd ed., Wiley, New York, New York, 1961.
- R. Farina, R. Hogg and R. G. Wilkins, *Inorg. Chem.*, 7, 170 (1968).
- The rate constant for the reaction Co(trpy)²⁺ + trpy→ Co(trpy)²⁺₂ at pH 5.8 at 5°C is reported to be 5 x 10⁶ M⁻¹ s⁻¹ (Ref. 2).
- 7. Partially supported by a Grant-in-Aid of Research from Sigma Xi, The Scientific Research Society.